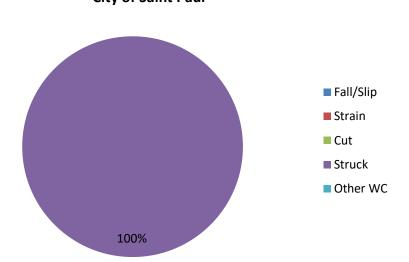
Summary of Workers' Compensation Experience City of Saint Paul

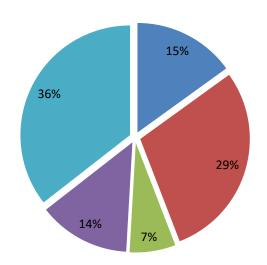
7/1/2017 - 12/31/2022

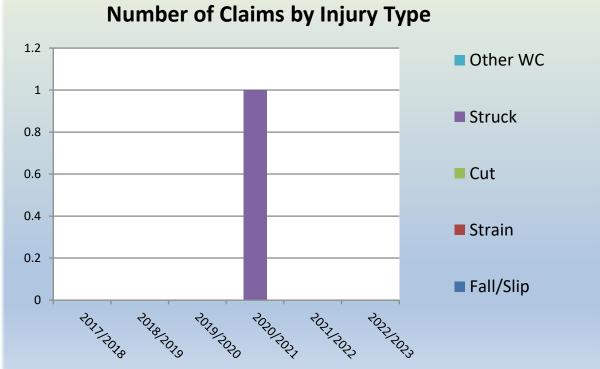
Claim Count by Injury Type





All APEI Non-School District Business





Timeliness

Proportion of claims reported to APEI within 14 days of the date of injury

100% City of Saint Paul 80% **Overall APEI**

Frequency

Number of Injuries per \$1 Mil of Payroll

0.10 City of Saint Paul

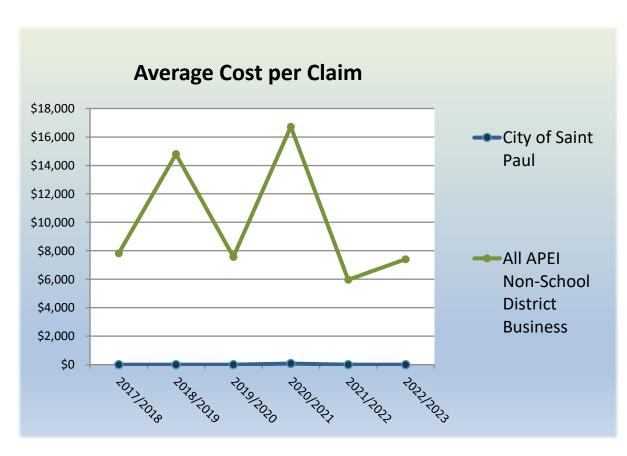
1.17 Overall APEI non-School Districts

Severity

Average medical and indemnity cost per claim (claims capped at \$750,000 each)

> 76 City of Saint Paul

9,735 Overall APEI non-School Districts



City of Saint Paul represents

0.6% of the 2021/22 Workers' Compensation Payroll written by APEI

Note on Injury Types

"Fall/Slip" includes falls or slips from a ladder, from a different level, on ice/snow, due to liquids or grease, or on stairs.

"Strain" includes strains due to reaching, twisting, lifting, pulling, noise, or from using a tool or machinery.

"Cut" includes cuts from broken glass, tools, objects being handled, or other sources.

"Struck" includes injuries from being struck, kicked, stabbed, or bit by co-workers, students, or patients, tools, objects being handled, or by falling objects.

Data is as of 12/31/2022